



# **MAY 2015**

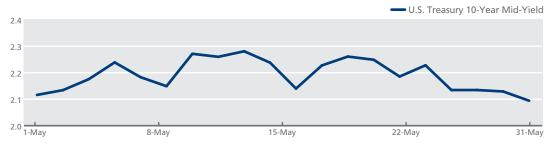
# Tradeweb Government Bond Update

# **Key Points:**

- U.S. economy contracts in Q1 2015
- Greece debt talks continue
- Eurozone bond yields rise
- UK slips into deflation

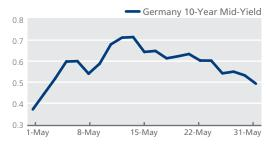
According to figures published by the U.S. Bureau of Labor Statistics on May 8, total nonfarm payroll employment increased by 223,000 in April; job gains in February and March were revised downward by a combined 39,000. On May 20, minutes of the Federal Reserve's April meeting revealed "different views about the likely timing and pace of policy firming". Two days later, Fed Chairwoman Janet Yellen said that she still expected the central bank to raise rates in 2015 should the economy continue to strengthen. First-quarter GDP data published on May 29, however, showed a 0.7% contraction on an annualised basis. The 10-year Treasury mid-yield ended the month at 2.09%, after peaking at 2.28% on May 13 – its highest closing level since December 5, 2014.

# U.S. Treasury 10-Year Mid-Yield



Euro area GDP grew by 0.4% in the first quarter of 2015. In contrast, the Greek economy shrank by 0.2%, putting the country into another technical recession after a 0.4% drop in national output in Q4 2014. On May 24, interior minister Nikos Voutsis conceded that the country might not be able to meet its June payments to the IMF. Greece's 10-year government bond mid-yield hit its month high of 11.66% on May 26, before falling to 11.02% at the end of the month. Meanwhile, April's widespread sell-off in eurozone government bonds continued in the first half of May. The mid-yield on the 10-year German Bund increased by 13 basis points to 0.49% during the month, having peaked at 0.71% on May 14 – its highest closing value since December 8, 2014. Similarly on May 5, Ireland's 10-year benchmark bond mid-yield climbed back above 1% for the first time since February 24, 2015.

# **Germany and Ireland 10-Year Mid-Yields**





# FOR MORE INFORMATION, PLEASE CONTACT:

#### **Louise Collins**

louise.collins@tradeweb.com +44 (0)20 7776.0943

# **Clayton McGratty**

clayton.mcgratty@tradeweb.com +1 646.430.6054

# www.tradeweb.com

# **ABOUT DATA POINTS**

Data Points is a monthly report that aggregates information from the Tradeweb fixed income and derivatives markets, and the world's largest liquidity providers.

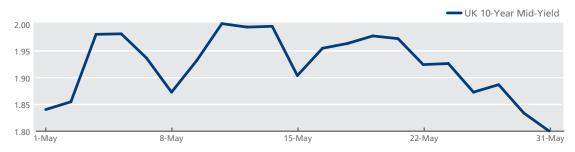
#### **ABOUT TRADEWEB**

Tradeweb is a leading global provider of institutional markets, driving the evolution of electronic trading in fixed income and derivatives.

Tradeweb applies technology with flexible trading protocols to enhance workflow efficiency and increase market transparency.

Elsewhere in Europe, Sweden's inflation rate fell to -0.2% in April from 0.2% in March. In the United Kingdom, Prime Minister David Cameron secured a second term with a majority for the Conservative Party in the May 7 general election. On May 19, the Office for National Statistics announced that consumer price inflation had decreased to -0.1% over the previous year – marking the first deflationary period for the country since March 1960. The Bank of England kept interest rates at record lows in its monthly meeting the day afterwards. The mid-yield on the 10-year Gilt rose from 1.84% on May 1 to 2% on May 12 – the highest close since December 5, 2014 – but finished the month lower at 1.80%.

# **UK 10-Year Mid-Yield**



Eurozone bond yields rise in May

**Ten-Year Benchmark Government Bond Data** 

	MAY 2015					
	Closing yield (%)	Change on previous month (bps)	Yield low (current month)	Yield high (current month)	3yr yield high	3yr yield high date
Australia	2.72	6.72	2.67	3.04	4.32	09-Jan-14
Austria	0.63	16.05	0.48	0.83	2.47	10-Sep-13
Belgium	0.82	18.20	0.64	0.99	3.33	13-Jun-12
Canada	1.62	4.10	1.62	1.83	2.81	10-Sep-13
Denmark	0.64	17.35	0.47	0.87	2.23	10-Sep-13
Finland	0.63	17.50	0.46	0.84	2.31	10-Sep-13
France	0.81	17.05	0.64	0.99	2.72	13-Jun-12
Germany	0.49	12.80	0.37	0.71	2.04	05-Sep-13
Greece	11.02	54.20	10.35	11.66	29.69	01-Jun-12
Ireland	1.18	26.60	0.92	1.36	7.26	01-Jun-12
Italy	1.86	37.90	1.47	1.94	6.54	24-Jul-12
Japan	0.39	6.50	0.36	0.46	0.93	29-May-13
Netherlands	0.68	18.20	0.50	0.88	2.50	26-Dec-13
Portugal	2.56	47.45	2.07	2.83	11.78	31-May-12
Spain	1.83	37.20	1.46	1.91	7.56	24-Jul-12
Sweden	0.65	15.00	0.47	0.81	2.73	05-Sep-13
United Kingdom	1.80	-4.15	1.80	2.00	3.07	27-Dec-13
United States	2.09	5.10	2.09	2.28	3.01	01-Jan-14

Source: Tradeweb Markets LLC, June 1, 2015

All yields cited in this report are mid-yields.